

## **Volatility**

Understanding the ups and downs of investing

# **Volatility** – understanding the ups and downs of investing

Volatility is a feature of virtually any investment type, meaning the journey towards your long-term financial objectives is likely to contain ups and downs along the way. Here we take a closer look at volatility, the importance of time and the power of diversification.

Investing in anything other than cash is a medium to long-term commitment – that means at least 3-5 years – but considering that an average economic/market cycle takes around 7 years to fluctuate between growth and recession before coming full circle, perhaps that's a more reasonable timescale. But why does time matter?

First, it usually takes time for an investment to come to fruition. If you buy shares in a company on the basis that it looks well placed to prosper in the future, then it's logical that it'll take time for that potential to be realised. After all, very few businesses are an overnight success.

#### Volatility - a normal feature

There's another reason for taking a long-term perspective – something called volatility. Look at a chart of the UK stock market's performance over 10 years – the trend is upwards and had you invested at the start of 2012 the chances are you'd have made decent gains along the way. Over shorter periods though, the market has experienced more pronounced ups and downs.

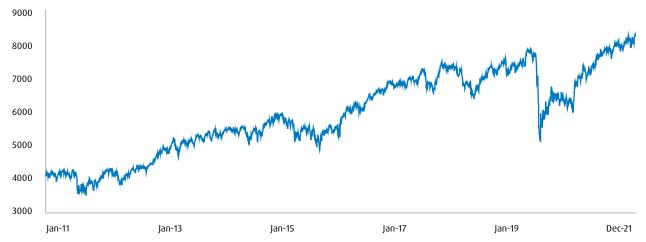
In simple terms, volatility is a measure of the size of short-term changes in the value of an investment. Volatility is a feature of virtually all investment options and whilst the long-term outcome may be a positive one in terms of returns, the journey is likely to be one that contains ups and downs along the way.

There are no guarantees of course, and volatility may mean that you may not get back the original amount invested when you decide to withdraw your investment.

""

In simple terms, volatility is a measure of the size of short-term changes in the value of an investment

#### UK stock market's performance over 10 years



FTSE All-Share total return. Source: Lipper, as at 31-Dec-21

Past performance should not be seen as an indication of future performance.

### The power of **perseverance**

Time is important because a longer time period smooths out the influence of volatility.

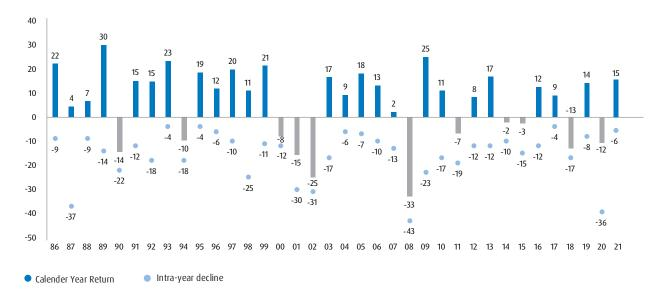
Episodes of volatility triggered by a variety of factors can be significant. In the bar chart below we look at the performance of UK shares in calendar years between 1986 and 2021. 25 of the 36 years have seen positive returns, but there are years in which shares have fallen sharply. The message is clear – had you invested for an extended period, the chances are that years of positive returns will outweigh periods of disappointment.

There's even more stark evidence of volatility within calendar year performances. 26 of the last 36 years have seen large falls in the market during some part of the

year. However, in more than half of these 26 years, the market has regained its poise and finished the year in positive territory. Volatility is a clear feature of investment in UK equities, but time and again it has paid dividends to put short-term fluctuations in context and focus on the timescale that really matters – the longer-term one.

The merits of 'time in the market' are readily apparent – participate in the long-term potential of investing and you have more of a chance of riding out the fluctuations that happen along the way.

### FTSE All-Share intra-year declines vs. calendar year returns



Source: BMO Global Asset Management. Returns shown are price returns in GBP. Intra-year declines refer to the largest peak to low within a calendar year, as at 31-Dec-21



### Time not timing

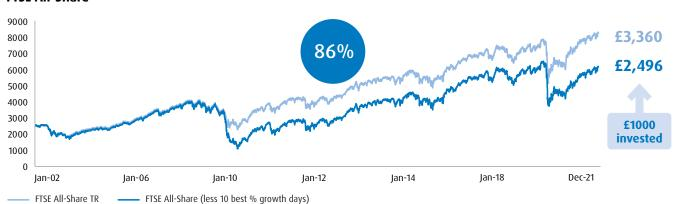
But is it possible to time the market? Investment 'nirvana' would be the ability to invest during periods when prices were trending upwards whilst avoiding times when there's a downward correction.

### 20 years - the impact of missing the 10 best % growth days

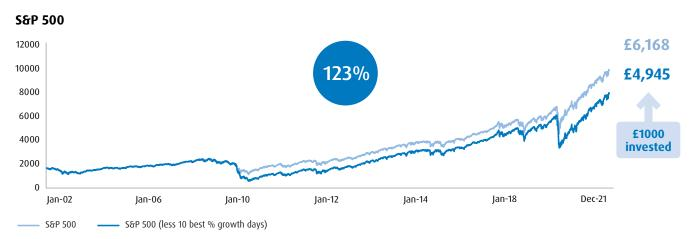
In the absence of a crystal ball it seems an unlikely ambition, particularly when you consider some of the unpredictable factors that can affect markets – how many predicted the global financial crisis in 2008 or the tech bubble bursting earlier that decade? More recently we've seen markets swing sharply in the short-term due to the impact of the COVID 19 global pandemic. Trying to beat

the market by taking short-term positions to avoid losses is unlikely to be a successful strategy and the flip side is the cost of potentially missing out on the days when markets do rise strongly. Just look at the difference in the investment outcome had you missed out on the 10 days in which the market performed the strongest...

#### FTSE All-Share



Source: Lipper, as at 31-Dec-21, sterling, total return.



Source: Lipper, as at 31-Dec-21, sterling, total return.

Past performance should not be seen as an indication of future performance.

### Back to basics - diversification matters

So, volatility is part and parcel of investment and given enough time its effect can prove to be relatively limited.

It can, however, make sense to consider ways of countering the impact and extent of short-term moves. Ahead of realising an investment for example, significant downward fluctuations in value would obviously be unwelcome. Similarly, specific financial circumstances can make individuals more or less accepting of volatility.

Diversification is a proven principle for generating returns in a more consistent and reliable manner. It's a simple concept: asset classes (like equities, bonds and property) have different characteristics so by spreading your investments across a number of them it's possible to participate in a broad range of opportunities whilst smoothing out extremes in terms of positive and negative performance.

In this chart the performance of asset types can be seen to vary markedly from year to year – a top performer can see its fortunes swiftly reversed in the following 12 months. Holding a blend of assets, however, can be shown to limit extremes of performance – an approach that can result in a smoother journey towards the investment outcome you're trying to achieve. The data below reveals that a portfolio invested in equal amounts of the different asset classes would have produced an average annual return of 8.06%.

### Pin the tail on the donkey - asset class performance varies year on year

Best	2012	2013	2014	2015	2016	2017	2018	2019	2020	2021
Dest	21.24	30.67	17.72	15.86	31.65	25.16	3.25	24.66	20.08	25.69
% Annual Returns	19.62	26.65	14.89	9.58	30.82	24.70	0.43	22.50	16.33	18.45
	17.32	26.40	10.98	9.57	25.91	17.67	-0.06	20.34	13.89	17.16
	15.81	26.20	10.57	6.40	23.47	17.33	-1.32	19.90	13.72	15.61
	14.63	25.66	9.71	4.91	16.81	14.08	-2.16	17.18	10.48	7.32
	14.16	12.14	6.13	4.90	15.29	11.73	-3.50	15.82	8.98	7.01
	12.64	8.30	3.48	3.31	12.54	11.39	-5.80	15.78	7.74	4.35
	11.01	6.88	2.95	0.47	11.58	10.08	-9.76	13.68	6.08	1.70
	7.49	2.09	2.35	0.25	11.19	7.54	-10.50	11.48	3.57	1.37
	3.55	1.39	0.75	0.24	9.75	5.78	-11.18	9.51	0.43	-0.05
	2.75	0.35	0.64	-0.02	8.84	5.13	-11.34	6.90	-5.29	-0.28
	1.94	-3.99	0.26	-3.06	0.48	1.74	-11.39	0.72	-6.21	-1.90
Worst	0.93	-4.93	-0.78	-9.37	0.39	0.18	-12.06	-0.59	-10.78	-5.28

- IA £ Corporate Bond TR
- IA £ High Yield TR
- IA Asia Pacific Excluding Japan TR
- IA Europe Excluding UK TR
- IA Global Emerging Markets TR
- IA Japan TR
- IA North America TR
- IA Standard Money Market TR
- IA UK All Companies TR
- IA UK Direct Property TR
- IA UK Equity Income TR
- IA UK Gilt TR
- Equally Weighted Portfolio

Source: Lipper, as at 31-Dec-21. IA = Investment Association.

Kellands (Hale) Limited is authorised and regulated by the Financial Conduct Authority (FCA Register number 193498, see http://www.fca.org.uk/register for registration details) and registered in England and Wales. Kellands (Hale) Limited is a firm of Chartered Independent Financial Advisers and our scope of permitted business activity under the FCA is restricted to advising and arranging life insurance, pensions, investments, protection, general insurance and mortgage contracts following a fair and comprehensive review of the marketplace. The Financial Ombudsman Service (FOS) is an agency for arbitrating on unresolved complaints between regulated firms and their clients. Full details of the FOS can be found on its website at www.financial-ombudsman.org.uk. Registered Office: Kellands (Hale) Limited, 24 Victoria Road, Hale, WA15 9AD. Kellands (Hale) Limited is registered with the UK Information Commissioner's Office as a Data Controller and we endeavour to follow all the guidelines and rules set out in General Data Protection Regulation. Further details of our terms of engagement, general conditions, principles and legislation which cover how we work with you are available from our Service Charter which is available on request. Please note that past investment performance is not a guide to the future performance. Potential for profit is accompanied by the possibility of loss. The value of investment funds and the income from them may go down as well as up and investors may not get back the original amount invested. Any figures provided are for indicative illustrative purposes only.

The content of this market bulletin has been prepared by BMO Global Asset Management. It should not be viewed in isolation and is provided for information purposes only. This market commentary should be considered in conjunction with other relevant information which is available, including that which is held within the public domain. Any views or opinions expressed within this material are provided in good faith and based upon our understanding and experiences of UK legislation, regulation and the financial services market place at this time which is subject to change without notice. The content should not be construed as personal financial advice or any inducement to invest. Whilst we take responsibility to ensure that the information contained within this material is accurate and up to date, we do not accept any liability for any errors or omissions. If you are in any doubt as to the validity of information made available, we recommend you seek verification by contacting us in the first instance.